

raw doors (for paint)

Albedor Raw doors (for paint) are manufactured using the highest quality materials and are supplied raw to be painted and finished by others in the colour/finish of your choice. All of our Thermo Formed door profiles are available in raw for paint, as well as some designs specific to our Raw door range eg: finger pull and square internal profiles. Raw doors are generally supplied with a square edge but other edge details are also available. Albedor also have a range of decorative items to compliment your doors, supplied raw ready to paint. These doors (in their painted state) are also known as 2pack, Poly doors or Emporite doors.

Key Features

- Unlimited colour and finish choice.
- · Can have square internal edges.
- · Can have a high gloss or satin finish on all recessed and routed profiles.
- Seamless edges (no lines).

Specifications

- Substrate is E0 18mm MR MDF (Moisture Resistant Medium Density Fibreboard) double sided white melamine.
- Bolection Mould doors are supplied as a 2 piece door.
- Raw MDF (no melamine) is also available on request. Recessed profiles are supplied as a 2 piece door with the insert centre panel fixed in.
- Nominal 18mm thickness however other thicknesses can be manufactured on enquiry.

General


• Manufactured in Victoria.




door design: sheree square

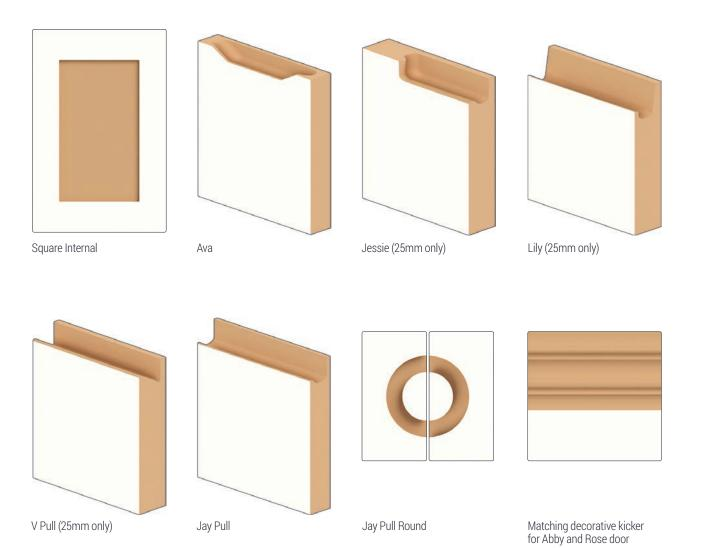









Larissa



These designs are available as doors for paint only. All of our Thermo Formed door profiles are also available as raw ready to paint.









Albedor Industries Pty Ltd 7 Research Drive Croydon South VIC 3136 Ph (03) 9761 6330 Fax (03) 9761 6331 albedor@albedor.com.au

For more information please refer to our website www.albedor.com.au

