# carcase RETAIL specifications

Effective 1st January 2022







Base Cabinet Sink




Under Bench Oven Cabinet

Base Cabinet

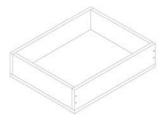


Over Head Cabinet



Appliance Cabinet

t Drawer Cabinet



Drawer Box



### **BASE CABINET – SOLID TOP**

#### Carcase

(Manufactured to your specified size)

- Solid plant on back.
- Configured to accommodate left and/or right hand hinged door/s.

#### **Shelves**

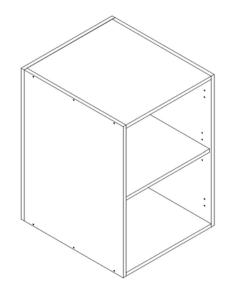
- Solid top shelf.
- 1 adjustable shelf set back 10mm with five (5) hole positions.

#### **Hinge Block Holes**

(Position variable if required)

- Std 103mm to center of top block.
- Std 100mm to center of bottom block.

Specs are standard only – Carcase sizes are parametric and can be changed in the height, width and depth



Pricing: Below pricing based on 720mm high cabinet. For other sizes, price on application.

Height	Width	Depth	
720	250	560	
720	300	560	
720	350	560	
720	400	560	
720	450	560	
720	500	560	
720	550	560	
720	600	560	
720	650	560	
720	700	560	
720	750	560	
720	800	560	
720	850	560	
720	900	560	
720	950	560	
720	1000	560	
720	1050	560	
720	1100	560	
720	1150	560	
720	1200	560	

Ordering: For more information on how to order, please refer to the carcase order form.

Order Code	н	W	D
BC_Std_SolidTop			

### **BASE CABINET – HORIZONTAL RAIL**

#### Carcase

(Manufactured to your specified size)

- Solid plant on back.
- Configured to accommodate left and/or right hand hinged door/s.
- 150mm deep horizontal front rail.

#### **Shelves**

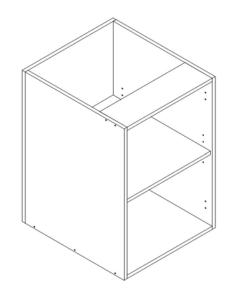
- 1 adjustable shelf set back 10mm with five (5) hole positions.

#### **Hinge Block Holes**

(Position variable if required)

- Std 103mm to center of top block.
- Std 100mm to center of bottom block

Specs are standard only – Carcase sizes are parametric and can be changed in the height, width and depth



**Pricing:** Below pricing based on 720mm high cabinet. For other sizes, price on application.

Height	Width	Depth	
720	250	560	
720	300	560	
720	350	560	
720	400	560	
720	450	560	
720	500	560	
720	550	560	
720	600	560	
720	650	560	
720	700	560	
720	750	560	
720	800	560	
720	850	560	
720	900	560	
720	950	560	
720	1000	560	
720	1050	560	
720	1100	560	
720	1150	560	
720	1200	560	

Order Code	Н	W	D
BC_Std_TopRail			

### **BASE CABINET – VERTICAL RAIL**

#### Carcase

(Manufactured to your specified size)

- Solid plant on back.
- Configured to accommodate left and/or right hand hinged door/s.
- 70mm vertical top rail.

#### **Shelves**

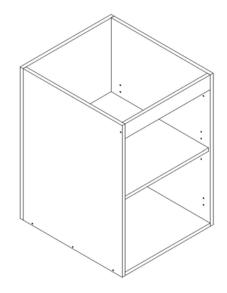
 1 adjustable shelf set back 10mm with five (5) hole positions.

#### **Hinge Block Holes**

(Position variable if required)

- Std 103mm to center of top block.
- Std 100mm to center of bottom block.

Specs are standard only – Carcase sizes are parametric and can be changed in the height, width and depth



Pricing: Below pricing based on 720mm high cabinet. For other sizes, price on application.

Height	Width	Depth	Ĵ
720	250	560	
720	300	560	
720	350	560	
720	400	560	
720	450	560	
720	500	560	
720	550	560	
720	600	560	
720	650	560	
720	700	560	
720	750	560	
720	800	560	
720	850	560	
720	900	560	
720	950	560	
720	1000	560	
720	1050	560	
720	1100	560	
720	1150	560	
720	1200	560	

**Ordering:** For more information on how to order, please refer to the carcase order form.

Order Code	н	W	D
BC_Std_Sink			

Price list excludes GST

#### ref c

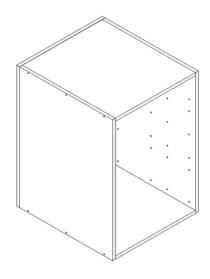
### DRAWER CABINET - 1,2,3 OR 4 DRAWERS

#### Carcase

(Manufactured to your specified size)

- Carcase only (Drawer boxes ordered separately)
- Ends pricked to suit 1,2,3 or 4 drawer boxes. (For equally spaced drawer fronts).
- Solid plant on back.
- Bottom runner holes up 41mm from bottom of each drawer.
- Other runner holes up 25mm from bottom of each drawer.

Specs are standard only – Carcase sizes are parametric and can be changed in the height, width and depth



Pricing: Below pricing based on 720mm high cabinet. For other sizes, price on application.

Height	Width	Depth	
720	400	560	
720	450	560	
720	500	560	
720	600	560	
720	700	560	
720	800	560	
720	900	560	
720	1000	560	

Ordering: For more information on how to order, please refer to the carcase order form.

Order Code	Н	W	D
BC_Drawer_1234			

Ref I

#### Carcases 16mm E0 Board

### **CORNER CABINET – 90 DEGREE**

#### Carcase

(Manufactured to your specified size)

- Configured to accommodate left and/or right hand hinged door/s.
- Allows 20mm cavity to both legs as std.
- Benchtop joining access holes in top shelf.

#### **Shelves**

- 1 fixed center shelf set back 30mm.
- T-Mould edging to all shelves.

#### **Hinge Block Holes**

(Position variable if required)

- Std 103mm to center of top block.
- Std 100mm to center of bottom block.

Specs are standard only – Carcase sizes are parametric and can be changed in the height, width and depth

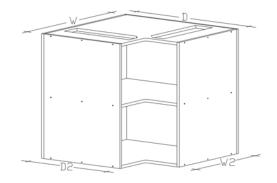
**Pricing:** Below pricing based on 720mm high cabinet. For other sizes, price on application.

Height	Width	Depth	W2	D2	
720	780	780	540	540	
720	880	880	540	540	
720	1180	880	540	540	
720	880	1180	540	540	
720	1180	1180	540	540	

Ordering: For more information on how to order, please refer to the carcase order form.

Order Code	Н	W	D	W2	D2
BC_Corner_90					

ref g



#### DRAWER BOX – 16mm WHITE MELAMINE TO SUIT BC\_DRAWER\_1,2,3,4

#### **Drawer Box**

(Manufactured to your specified size)

- Solid plant on Bottom.

#### **Drawer Box Height**

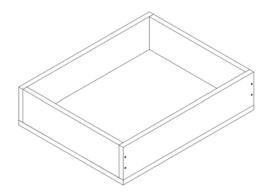
- Standard 125mm high.

#### Drawer Box Width Carcase overall width

#### **Drawer Box Depth**

- Drawer runner length.

Specs are standard only – Carcase sizes are parametric and can be changed in the height, width and depth



Pricing: Below pricing based on 125 mm high box. For other sizes, price on application.

Height	Width	Depth	
125	400	500	
125	450	500	
125	500	500	
125	600	500	
125	700	500	
125	800	500	
125	900	500	
125	1000	500	

Order Code	н	W (Carcase width)	D (Runner length)
Drw_Box_16Mel			

(Manufactured to your specified size)

- Configured to accommodate left and/or right hand hinged door/s.
- Allows 20mm cavity to both legs as std.

#### Shelves

- 1 fixed center shelf set back 30mm.
- T-Mould edging to all shelves.

### W D D D2 Angle Variable 90-180

#### **Hinge Block Holes**

(Position variable if required)

Std – 103mm to center of top block. Std – 100mm to center of bottom block.

Specs are standard only – Carcase sizes are parametric and can be changed in the height, width and depth

Pricing: Below pricing based on 720mm high cabinet. For other sizes, price on application.

Height	Width	Depth	W2	D2	
720	780	780	540	540	
720	880	880	540	540	
720	1180	880	540	540	
720	880	1180	540	540	
720	1180	1180	540	540	

Ordering: For more information on how to order, please refer to the carcase order form.

Order Code	н	W	D	W2	D2	Angle
BC_Corner_90- 180						

Price list excludes GST ref h

### **UNDER BENCH OVEN CABINET**

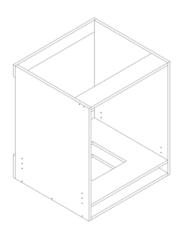
#### Carcase

(Manufactured to your specified size)

- Drawer runner holes pin pricked.

#### **Shelves**

- Moveable shelf to suit either a base drawer or fixed panel application.
- Moveable and fixed shelf cut out for ventilation.



Specs are standard only – Carcase sizes are parametric and can be changed in the height, width and depth

Pricing: Below pricing based on 720mm high cabinet. For other sizes, price on application.

Height	Width	Depth	
720	600	560	
720	900	560	

Ordering: For more information on how to order, please refer to the carcase order form.

Order Code	Н	W	D
BC_UBO			

ref k

### **BASE CABINET – WALL OVEN**

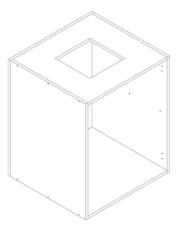
#### Carcase

(Manufactured to your specified size)

- Configured to accommodate drawers or Left and/or right hand hinged door/s.

#### **Shelves**

- Vented top shelf.



Specs are standard only – Carcase sizes are parametric and can be changed in the height, width and depth

Pricing: For other sizes, price on application.

Height	Width	Depth	
290	600	560	
580	600	560	

**Ordering:** For more information on how to order, please refer to the carcase order form.

Order Code	Н	W	D
BC_WallOven			

Ref L

### **BASE RETURN CABINET** – RIGHT HAND

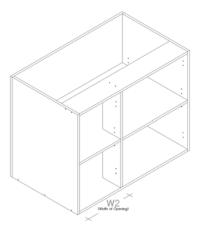
#### Carcase

(Manufactured to your specified size)

- Solid plant on back.
- W2=Width of Opening

#### **Shelves**

1 adjustable shelf set back 30mm.



#### **Hinge Block Holes**

(Position variable if required)

- Std 103mm to center of top block.
- Std 100mm to center of bottom block.

Specs are standard only – Carcase sizes are parametric and can be changed in the height, width and depth

Pricing: Below pricing based on 720mm high cabinet. For other sizes, price on application.

Height	Width	Depth	W2	
720	900	560	426	

Order Code	Н	W	D	W2
BC_Return_RH				

### **BASE RETURN CABINET** – LEFT HAND

#### Carcase

(Manufactured to your specified size)

- Solid plant on back.
- W2= Width of Opening.

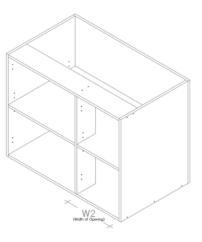
#### **Shelves**

- 1 adjustable shelf set back 30mm.

#### **Hinge Block Holes**

(Position variable if required)

- Std 103mm to center of top block.
- Std 100mm to center of bottom block.



Specs are standard only – Carcase sizes are parametric and can be changed in the height, width and depth

Pricing: Below pricing based on 720mm high cabinet. For other sizes, price on application.

Height	Width	Depth	W2	
720	900	560	426	

Ordering: For more information on how to order, please refer to the carcase order form.

Order Code	Н	W	D	W2
BC_Return_LH				

ref e

### **OVERHEAD CABINET – 720mm HIGH**

#### Carcase

(Manufactured to your specified size)

- Solid plant on back.
- Configured to accommodate left And/or right hand hinged door/s.

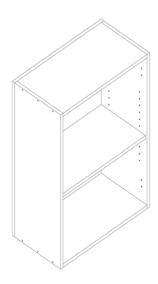
#### **Shelves**

- 720mm high carcase 1 adjustable shelf set back 10mm.
- 760mm and above 2 adjustable shelves set back 10mm.
- 380mm or less no adjustable shelf.

#### **Hinge Block Holes**

(Position variable if required)

- Std – 100mm to center of blocks.



Specs are standard only – Carcase sizes are parametric and can be changed in the height, width and depth

Pricing: Below pricing based on 720mm high cabinet. For other sizes, price on application.

Height	Width	Depth	
720	300	300	
720	350	300	
720	400	300	
720	450	300	
720	500	300	
720	550	300	
720	600	300	
720	650	300	
720	700	300	
720	750	300	
720	800	300	
720	850	300	
720	900	300	
720	950	300	
720	1000	300	

Ordering: For more information on how to order, please refer to the carcase order form.

Order Code	Н	W	D	W2
OH_Std				

ref m

(Manufactured to your specified size)

 Solid plant on back.
Configured to accommodate left And/or right hand hinged door/s.

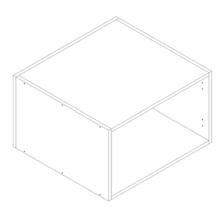
#### **Shelves**

- Carcase less than 380mm high have no adjustable shelf.

#### **Hinge Block Holes**

(Position variable if required)

- Std - 100mm to center of blocks.



Specs are standard only – Carcase sizes are parametric and can be changed in the height, width and depth

Pricing: Below pricing based on 360mm high cabinet. For other sizes, price on application.

Height	Width	Depth	
360	300	300	
360	350	300	
360	400	300	
360	450	300	
360	500	300	
360	550	300	
360	600	300	
360	650	300	
360	700	300	
360	750	300	
360	800	300	
360	850	300	
360	900	300	
360	950	300	
360	1000	300	

Ordering: For more information on how to order, please refer to the carcase order form.

Order Code	Н	W	D
OH_Std			

ref m

(Manufactured to your specified size)

- Solid plant on back.
- Configured to accommodate left And/or right hand hinged door/s.

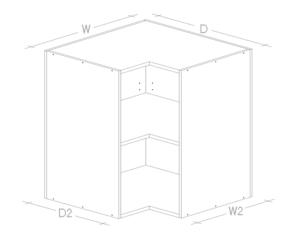
#### **Shelves**

- 1 adjustable center shelf set back 10mm.
- T-Mould edging to all shelves. \_

#### **Hinge Block Holes**

(Position variable if required)

Std – 100mm to center of blocks. \_



Specs are standard only - Carcase sizes are parametric and can be changed in the height, width and depth

**Pricing:** For other sizes, price on application.

Height	Width	Depth	W2	D2	
600	600	600	300	300	
720	600	600	300	300	
895	600	600	300	300	

Ordering: For more information on how to order, please refer to the carcase order form.

Order Code	н	W	D	W2	D2
OH_Corner_90					

ref n

(Manufactured to your specified size)

- Solid plant on back.
- Configured to accommodate left and/or right hand hinged door/s.

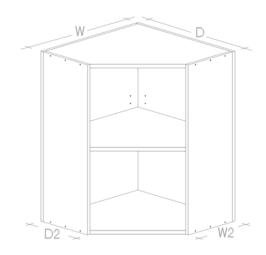
#### Shelves

- 1 adjustable shelf.
- T-Mould edging to all shelves.

#### **Hinge Block Holes**

(Position variable if required)

- Std – 100mm to center of blocks.



Specs are standard only – Carcase sizes are parametric and can be changed in the height, width and depth

**Pricing:** For other sizes, price on application.

<b>H</b> eight	Width	Depth	W2	D2	
600	600	600	300	300	
720	600	600	300	300	
895	600	600	300	300	

**Ordering:** For more information on how to order, please refer to the carcase order form.

Order Code	Н	W	D	W2	D2
OH_Corner_45					

ref o

### **PANTRY CABINET** – STRAIGHT SHELVES

#### Carcase

(Manufactured to your specified size)

- Solid plant on back.
- Configured to accommodate left
- and/or right hand hinged door/s. Supplied in Upper and Lower sections.
- W2 = Height of Base section.

#### **Shelves**

- Upper 3 adjustable shelves set back 10mm.
- Lower 1adjustable shelf set back 10mm.

#### **Hinge Block Holes**

(Position variable if required)


- Holes drilled standard.

Specs are standard only – Carcase sizes are parametric and can be changed in the height, width and depth

**Pricing:** Below pricing based on 1985mm high cabinet. For other sizes, price on application.

HeightWidthDepthW2198530058072019853505807201985400580720198545058072019855005807201985550580720198560058072019856505807201985650580720198570058072019857505807201985800580720198585058072019859005807201985900580720198595058072019851000580720					
1985   350   580   720     1985   400   580   720     1985   450   580   720     1985   500   580   720     1985   500   580   720     1985   500   580   720     1985   550   580   720     1985   600   580   720     1985   650   580   720     1985   650   580   720     1985   700   580   720     1985   750   580   720     1985   800   580   720     1985   850   580   720     1985   850   580   720     1985   900   580   720     1985   950   580   720     1985   950   580   720	Height	Width	Depth	W2	
1985   400   580   720     1985   450   580   720     1985   500   580   720     1985   550   580   720     1985   550   580   720     1985   600   580   720     1985   600   580   720     1985   650   580   720     1985   700   580   720     1985   750   580   720     1985   750   580   720     1985   800   580   720     1985   800   580   720     1985   900   580   720     1985   900   580   720     1985   950   580   720	1985	300	580	720	
1985   450   580   720     1985   500   580   720     1985   550   580   720     1985   550   580   720     1985   600   580   720     1985   600   580   720     1985   650   580   720     1985   700   580   720     1985   750   580   720     1985   800   580   720     1985   800   580   720     1985   850   580   720     1985   900   580   720     1985   950   580   720	1985	350	580	720	
1985   500   580   720     1985   550   580   720     1985   600   580   720     1985   600   580   720     1985   650   580   720     1985   650   580   720     1985   700   580   720     1985   750   580   720     1985   800   580   720     1985   800   580   720     1985   800   580   720     1985   900   580   720     1985   950   580   720	1985	400	580	720	
1985   550   580   720     1985   600   580   720     1985   650   580   720     1985   650   580   720     1985   700   580   720     1985   750   580   720     1985   800   580   720     1985   850   580   720     1985   850   580   720     1985   900   580   720     1985   950   580   720	1985	450	580	720	
1985   600   580   720     1985   650   580   720     1985   650   580   720     1985   700   580   720     1985   750   580   720     1985   800   580   720     1985   800   580   720     1985   850   580   720     1985   900   580   720     1985   950   580   720	1985	500	580	720	
1985   650   580   720     1985   700   580   720     1985   750   580   720     1985   800   580   720     1985   800   580   720     1985   800   580   720     1985   850   580   720     1985   900   580   720     1985   950   580   720	1985	550	580	720	
1985   700   580   720     1985   750   580   720     1985   800   580   720     1985   850   580   720     1985   850   580   720     1985   850   580   720     1985   900   580   720     1985   950   580   720	1985	600	580	720	
1985   750   580   720     1985   800   580   720     1985   850   580   720     1985   900   580   720     1985   900   580   720     1985   950   580   720	1985	650	580	720	
1985     800     580     720       1985     850     580     720       1985     900     580     720       1985     900     580     720       1985     950     580     720	1985	700	580	720	
1985     850     580     720       1985     900     580     720       1985     950     580     720	1985	750	580	720	
1985     900     580     720       1985     950     580     720	1985	800	580	720	
1985 950 580 720	1985	850	580	720	
	1985	900	580	720	
1985 1000 580 720	1985	950	580	720	
	1985	1000	580	720	

Order Code	Н	W	D	W2
PC_Std_FullShlvs				



### **CORNER WALK IN PANTRY** — SHAPED SHELVES

#### Carcase

(Manufactured to your specified size)

- Solid plant on back.
- Configured to accommodate left and/or right hand hinged door/s.

#### **Shelves**

- 1 fixed shelf set at 900mm high.
- 4 adjustable shelves.
- T-Mould edging to all shelves.

### Hinge Block Holes (Position variable if required)

Holes drilled standard.

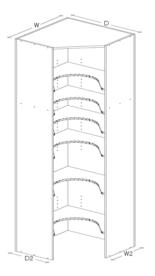
Corner Walk-In Pantry is the only carcase supplied that is NOT parametric.

Pricing: For other sizes, price on application.

Height	Width	Depth	W2	D2	
1985	1000	1000	580	580	
2130	1000	1000	580	580	

Ordering: For more information on how to order, please refer to the carcase order form.

Order Code	Н	W	D	W2	D2
PC_Corner_WI					



(Manufactured to your specified size)

- Solid plant on back.
- Configured to accommodate left and/or right hand hinged door/s.

#### **Shelves**

- 1 fixed shelf.
- 4 adjustable shelves.
- T-Mould edging to all shelves.

### Hinge Block Holes (Position variable if required)

Holes drilled standard.

w 1 1

D2 -

Specs are standard only - Carcase sizes are parametric and can be changed in the height, width and depth

Pricing: For other sizes, price on application.

Height	Width	Depth	W2	D2	
1985	1000	1000	580	580	
2130	1000	1000	580	580	

Ordering: For more information on how to order, please refer to the carcase order form.

Order Code	Н	W	D	W2	D2
PC_Corner_45					

ref q

## **BROOM CABINET – 1 FIXED SHELF**

#### Carcase

(Manufactured to your specified size)

- Solid plant on back.
- Configured to accommodate left and/or right hand hinged door/s.

#### **Shelves**

W2 = height to top of fixed shelf.

### Hinge Block Holes (Position variable if required)

Holes drilled standard. \_

Specs are standard only - Carcase sizes are parametric and can be changed in the height, width and depth

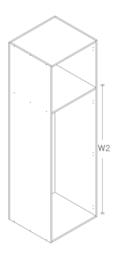
Pricing: Below pricing based on 1985mm high cabinet. For other sizes, price on application.

Height	Width	Depth	W2	
1985	450	580	1535	
1985	600	580	1535	

Ordering: For more information on how to order, please refer to the carcase order form.

Order Code	Н	W	D	W2
TC_Broom_1Fxd				

ref s



### **APPLIANCE CABINET – STANDARD**

#### Carcase

(Manufactured to your specified size)

- Solid plant on back.
- Configured to accommodate left and/or right hand hinged door/s.

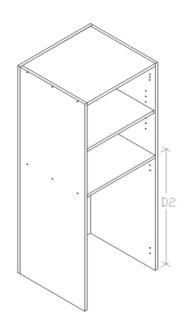
#### **Shelves**

- 1 adjustable shelf.
- Fixed shelf height to your specification.

#### **Hinge Block Holes**

(Position variable if required)

- Std 100mm to center of top block.
- Std 103mm to center of bottom block.



Specs are standard only – Carcase sizes are parametric and can be changed in the height, width and depth

Pricing: Below pricing based on 1230mm high cabinet. For other sizes, price on application.

Height	Width	Depth	
1230	500	460	
1230	600	460	
1230	700	460	
1230	800	460	
1230	900	460	
1230	1000	460	

Order Code	н	W	D	D2 (top of shelf)
AC_Std				

Albedor Industries carcase components are manufactured to custom sizes from the highest quality Australian Made E0 moisture resistant 16mm white partical board with matching PVC edging. Carcase components are pre-drilled for assembly holes, hinge plates, drawer runners, or adjustable shelving and come with 16mm solid backs.

Albedor Carcases are supplied UNASSEMBLED.

Carcase componentry will be packed and wrapped on a skid base, ready for collection. Please discuss with Albedor the best method for you to collect your order (trailer, utility, van or truck).

Carcase Units Available:

- Base Cabinet Solid Top
- Base Cabinet Top Rail
- Base Cabinet Vertical Rail
- Drawer Cabinets
- Drawer Box
- Corner Cabinet 90 Degree
- Corner Cabinet Variable Angle
- Under Bench Oven Cabinet
- Base Cabinet Wall Oven
- Base Cabinet Return Right Hand

#### General

- Manufactured in Victoria.

- Base Cabinet Return Left Hand
- Overhead Cabinet
- Overhead Corner
- Pantry Cabinet
- Corner Walk In Pantry
- Corner Pantry 45
- L Shaped Shelves
- Broom Cabinet
- Appliance Cabinet

Albedor Industries Pty Ltd 7 Research Drive Croydon South Vic 3136 Ph (03) 9761 6330 Fax (03) 9761 6331 albedor@albedor.com.au

For more information please refer to our website www.albedor.com.au

